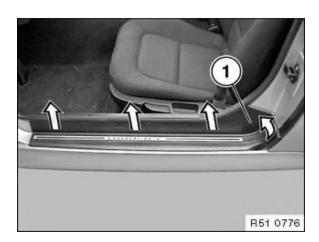
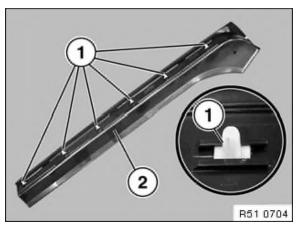
Removing and installing/replacing cover strip at entrance, front left or right (Z3 Roadster, M Roadster, Z3 Coupé, M Coupé)



Unfasten clip (1).

Carefully pull finisher strip, first upwards then forwards to unclip. If necessary, lift clips off entrance.

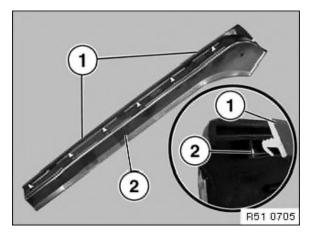


## Installation:

Soak clips in water for a short time.

Install clips and align.

If necessary, replace damaged clips.



## Only replace:

Remove seal (1) from finisher strip (2).